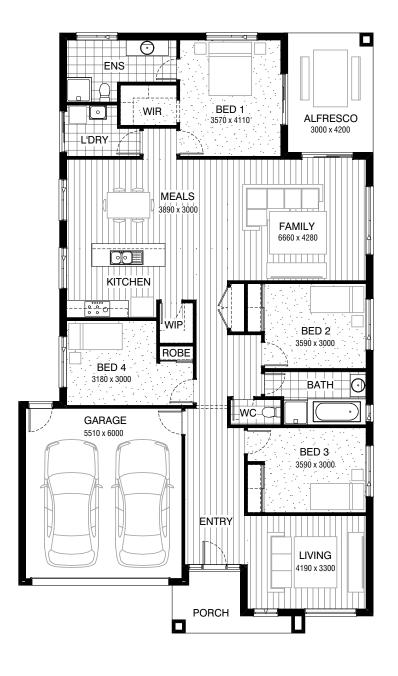
14.0m 28.0m

Total squares 25.2sq

**△**4

\_\_2





#### FLOORPLAN OPTIONS

All available ready-to-go floorplan options for this design can be viewed on the following pages, or visit www.burbank.com.au.

#### Facades available:

Arkley, Drysdale, Haring

Overall home width

Overall home length

21.11m

Total	234.1m <sup>2</sup>	25.2sq
Alfresco	12.6m <sup>2</sup>	1.4sq
Porch	6.3m <sup>2</sup>	0.7sq
Garage	36.3m <sup>2</sup>	3.9sq
Residence	178.9m <sup>2</sup>	19.3sq

Listed details based on Drysdale facade floorplan (illustrated)

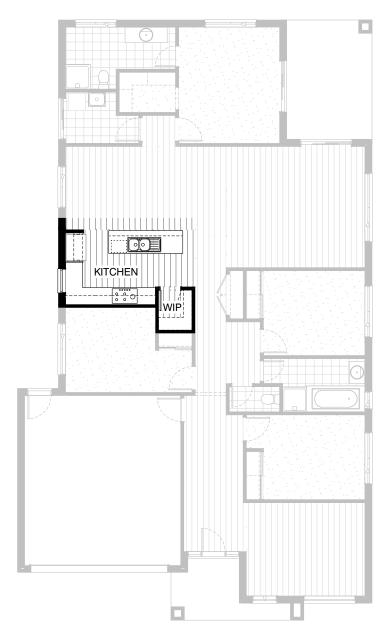
14.0m 28.0m

**FLOORPLAN OPTIONS** 

**△**4







#### KITCHEN OPTION STANDARD COLOUR BOARD

Provide Kitchen option with

1no. laminated open shelf above refrigerator space,
2no. 600mm base cupboards,

1no. 800mm blind carcass with 1no. 350mm door,
2no. 600mm overhead cupboards,
1no. 900mm overhead cupboard,

1no. 900mm underbench over with 900mm hotplate
1no. 900mm retractable rangehood concealed within carcass,
1no. laminated MW provision with pot drawer below,

1no. 800mm base cupboard,

1no. laminated DW provision,

2no. 450mm drawers with additional tiled splashback and bench top to suit.

Option contains standard specification

14.0m 28.0m

**FLOORPLAN OPTIONS** 

**△**4







#### KITCHEN OPTION UPGRADE COLOUR BOARD

Provide Kitchen option with

1no. laminated open shelf above refrigerator space,
2no. 600mm base cupboards,
1no. 800mm blind carcass with 1no. 350mm door,
2no. 600mm overhead cupboards,
1no. 900mm overhead cupboard,
1no. 900mm underbench over with 900mm hotplate
1no. 900mm retractable rangehood concealed within carcass,
1no. laminated MW provision with pot drawer below,
1no. 800mm base cupboard,
1no. laminated DW provision,

2no. 450mm drawers with additional tiled splashback and bench top to suit.

Option provides upgrade specification

14.0m 28.0m

**FLOORPLAN OPTIONS** 

**△**4







### ENSUITE OPTION STANDARD COLOUR BOARD

Provide Ensuite Option with 1no. 1200mm x 900mm polymarble shower base ILO standard.

1no. 1482mm wide vanity unit with 2no. basins ILO standard.
Option contains standard specification

14.0m 28.0m

**FLOORPLAN OPTIONS** 

**△**4







# ENSUITE OPTION UPGRADE COLOUR BOARD

Provide Ensuite Option with 1no. 1200mm x 900mm tiled shower base ILO standard, with 300mm high x 600mm wide tiled niche.

1no. 1482mm wide vanity unit with 2no. basins ILO standard.

Option provides upgrade specification

14.0m 28.0m

**FLOORPLAN OPTIONS** 

**△**4







## LAUNDRY OPTION STANDARD COLOUR BOARD

Provide Laundry option with s.s. inset trough
1no. 800mm base cabinet,
and 1no. 800mm overhead cabinets
and additional tiled splashback and bench top to suit.
Option contains standard specification

14.0m 28.0m

**FLOORPLAN OPTIONS** 

**△**4







# LAUNDRY OPTION UPGRADE COLOUR BOARD

Provide Laundry option with s.s. inset trough
1no. 800mm base cabinet,
and 1no. 800mm overhead cabinets
and additional tiled splashback and bench top to suit.
Option provides upgrade specification

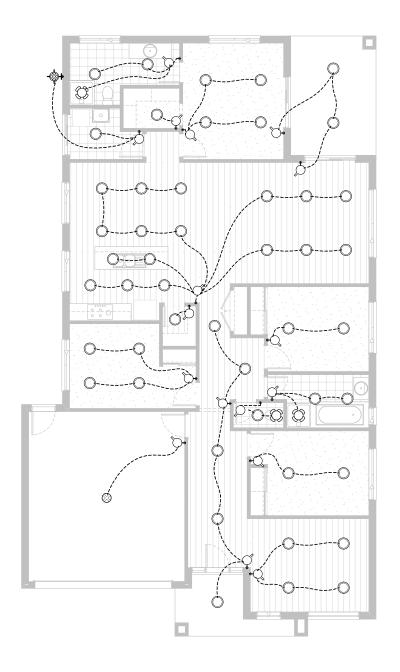
14.0m 28.0m

**FLOORPLAN OPTIONS** 

**△**4







#### **Option ELE-1**

Provide LED lighting upgrade